

Monthly Income: Pro Forma Cap Rate: **Monthly Expenses: Monthly Cash Flow:** \$14,250.00 \$9,352.44 \$4,897.56 14.13% NOI **Total Cash Needed Cash on Cash ROI Purchase Cap Rate** \$105,984.00 \$135,500.00 43.37% 23.55%

Property Information

 Purchase Price:
 \$450,000.00

 Purchase Closing Costs:
 \$8,000.00

 Estimated Repair Costs:
 \$60,000.00

 Total Cost of Project:
 \$518,000.00

 After Repair Value
 \$750,000.00

Property Description

This BUNDLED purchase includes a total of 19 units. Recent repairs on the roof, boiler, and windows and in good condition. 70% occupied, with some units previously qualified for HUD tenancy. Easily commutable with access to local Interstate highways as well as public transportation.


Down Payment: \$67,500.00 Loan Amount: \$382,500.00 Loan Points: \$0.00

Loan Fees:

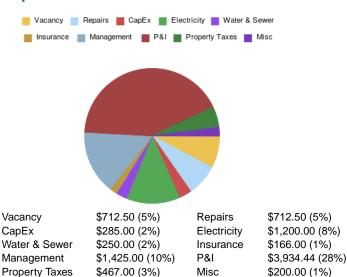
Amortized Over: 30 years
Loan Interest Rate: 12.000%
Monthly P&I: \$3,934.44



Income



Expenses



\$9,352.44 (66%)

Calculations based on a 31-day month. The calculators found on BiggerPockets are designed to be used for informational and educational purposes only, and when used alone, do not constitute investment advice. BiggerPockets recommends that you seek the advice of a real estate professional before making any type of investment. The results presented may not reflect the actual return of your own investments. BiggerPockets is not responsible for the consequences of any decisions or actions taken in reliance upon or as a result of the information provided by these tools. Furthermore, BiggerPockets is not responsible for any human or mechanical errors or omissions.

Total

Financial Projections

Total Initial Equity: \$367,500.00
Gross Rent Multiplier: 2.63
Income-Expense Ratio (2% Rule): 2.75%

Typical Cap Rate: 5.00% Debt Coverage Ratio: 2.24

ARV based on Cap Rate: \$2,119,680.00

50% Rule Cash Flow Estimates

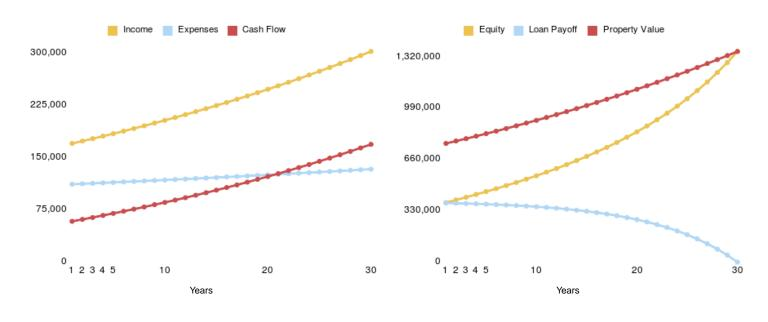
Total Monthly Income: \$14,250.00 x50% for Expenses: \$7,125.00 Monthly Payment/Interest Payment: \$3,934.44 Total Monthly Cashflow using 50% Rule: \$3,190.56

Analysis Over Time


Annual Growth Assumptions	1%		2%		2%		
	Expenses		Income		Property Value		
	Year 1	Year 2	Year 5	Year 10	Year 15	Year 20	Year 30
Total Annual Income	\$171,000	\$174,420	\$185,096	\$204,361	\$225,631	\$249,115	\$303,669
Total Annual Expenses	\$112,229	\$112,879	\$114,869	\$118,320	\$121,948	\$125,760	\$133,977
Total Annual Cashflow	\$58,771	\$61,541	\$70,227	\$86,040	\$103,683	\$123,355	\$169,692
Cash on Cash ROI	43.37%	45.42%	51.83%	63.50%	76.52%	91.04%	125.23%
Property Value	\$765,000	\$780,300	\$828,061	\$914,246	\$1,009,401	\$1,114,461	\$1,358,521
Equity	\$383,888	\$400,752	\$454,499	\$556,922	\$681,577	\$840,228	\$1,358,521
Loan Balance	\$381,112	\$379,548	\$373,562	\$357,324	\$327,824	\$274,233	\$0
Total Profit if Sold	\$284,209	\$362,154	\$616,334	\$1,114,053	\$1,718,214	\$2,450,290	\$4,441,433
Annualized Total Return	210%	92%	41%	25%	19%	16%	12%


Income, Expenses and Cash Flow (in \$)

Loan Balance, Value and Equity (in \$)



Calculations based on a 31-day month. The calculators found on BiggerPockets are designed to be used for informational and educational purposes only, and when used alone, do not constitute investment advice. BiggerPockets recommends that you seek the advice of a real estate professional before making any type of investment. The results presented may not reflect the actual return of your own investments. BiggerPockets is not responsible for the consequences of any decisions or actions taken in reliance upon or as a result of the information provided by these tools. Furthermore, BiggerPockets is not responsible for any human or mechanical errors or omissions.







Calculations based on a 31-day month. The calculators found on BiggerPockets are designed to be used for informational and educational purposes only, and when used alone, do not constitute investment advice. BiggerPockets recommends that you seek the advice of a real estate professional before making any type of investment. The results presented may not reflect the actual return of your own investments. BiggerPockets is not responsible for the consequences of any decisions or actions taken in reliance upon or as a result of the information provided by these tools. Furthermore, BiggerPockets is not responsible for any human or mechanical errors or omissions.



Calculations based on a 31-day month. The calculators found on BiggerPockets are designed to be used for informational and educational purposes only, and when used alone, do not constitute investment advice. BiggerPockets recommends that you seek the advice of a real estate professional before making any type of investment. The results presented may not reflect the actual return of your own investments. BiggerPockets is not responsible for the consequences of any decisions or actions taken in reliance upon or as a result of the information provided by these tools. Furthermore, BiggerPockets is not responsible for any human or mechanical errors or omissions.